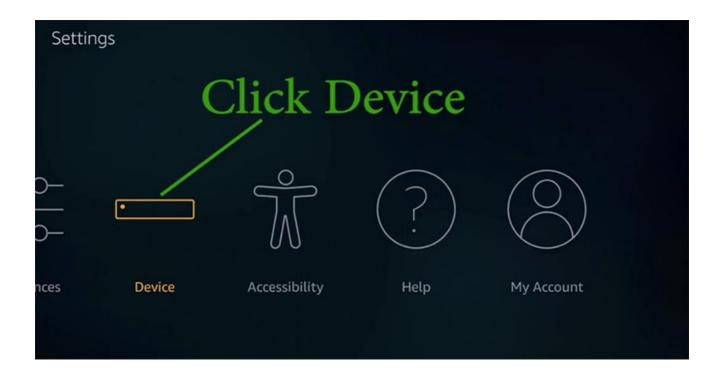
How to install UstreamNow app on Firestick

- Step 1 : Enable ADB Debugging and Apps from Unknown Sources
 - In order to enable above mention options go to settings and Click Device as show below

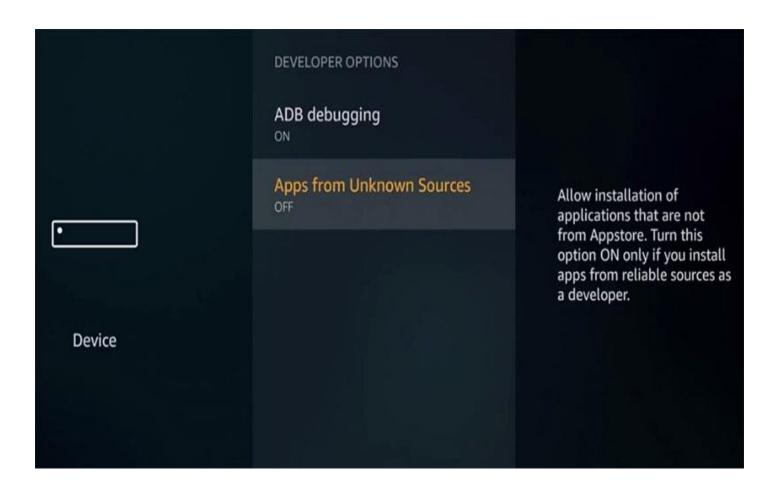


Then Click on Developer Options

Click Develope	r Options	
	About	
• Device	Developer options	Enable ADB connections over the network.
	Legal & Compliance	
	Sleep	
	Restart	
	Reset to Factory Defaults	

Find "ADB Debugging" and "Apps From Unknown Sources".

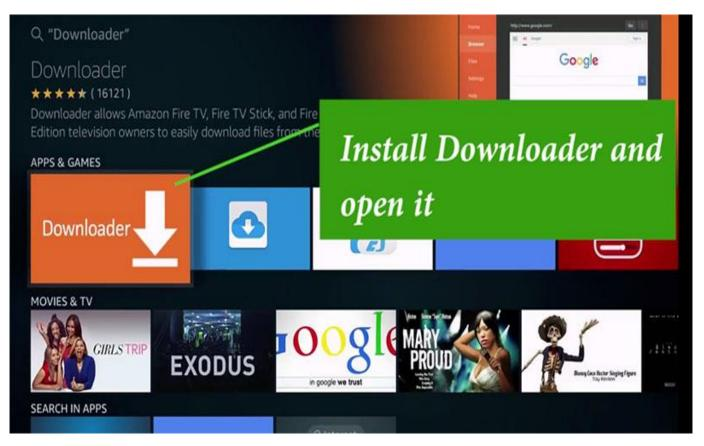
If those are "Off" enable them by clicking on those options.



STEPS TO INSTALL USTREAMNOW ON FIRESTICK USING DOWNLOADER APP

- Search "Downloder" app from Amazon Appstore and install it. using that app we can download latest version of Filelinked apk.
 - **Step 1:** On your Firestick home screen, click on the Search icon.
 - Step 2: Type in as Downloader by using the on-screen keyboard.
 - Step 3: Select Downloader from the list of suggestions. Now Click on the Get button to download Downloader app on Firestick.
 - Step 4: Tap on the Open button and click on the Allow button to let the Downloader app access your Firestick.

Install Downloader and open it



- **Step 1:** On your Firestick home screen, click on the Search icon.
- **Step 2:** Type in as **Downloader** by using the on-screen keyboard.
- Step 3: Select Downloader from the list of suggestions. Now Click on the Get button to download Downloader app on Firestick.
- Step 4: Tap on the Open button and click on the Allow button to let the Downloader app access your Firestick.

Home	Downloader 🚽 by 🖾 AFT Vnews.com			
Browser	Enter the URL of the website	e you want to load or the file	e you want to download:	
Files	http://			
Favorites	Go			
Settings	Please consider supporting this app via these in-app purchase donation buttons: (You'll be given the option to use currency or Amazon Coins)			
Help	\$1	\$5	\$10	
	\$20	\$50	\$100	

Step 5: Click the Browse tab of Downloader to make a tap on **OK** button when the JavaScript Disabled pop-up appears.

Step 6: Tap on the Home tab of the Downloader to enter the URL on the path field as <u>https://bit.ly/UstreamNOW</u> and click the **GO** button.

Step 7: When the Downloader app connects with the UstreamNow server, just click on the **Download** button.

Step 8: Now click on the Install button to accept the list of permissions UstreamNow asks for.

Step 9: Click the **Open** button to launch the UstreamNow on the Fire TV.

Step 10: Provide your login credentials or create an account to sign up with UstreamNow and use it on your Firestick.